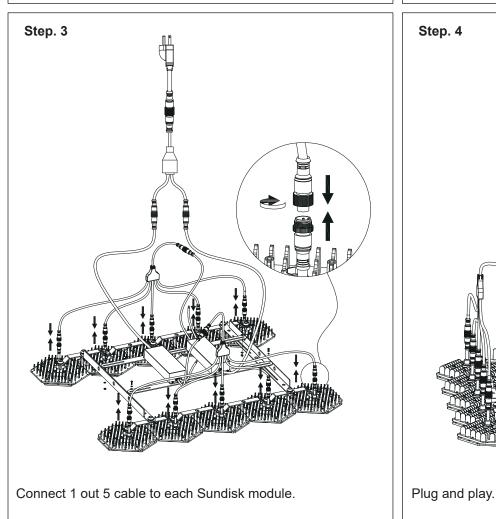


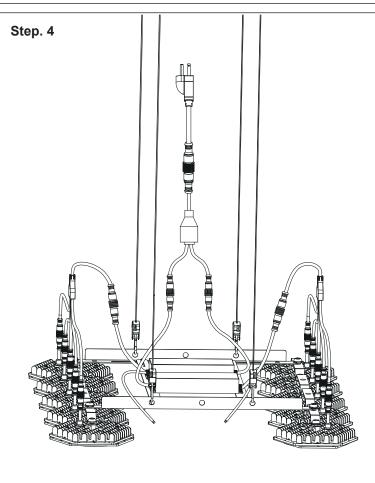
Step. 2

Fixed the External Driver on the mounting bracket

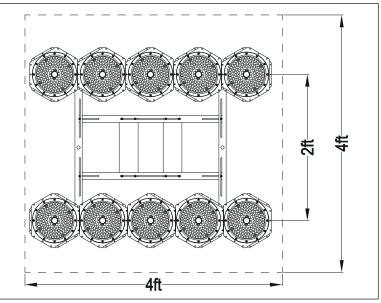
(M4 Screw and Nut).

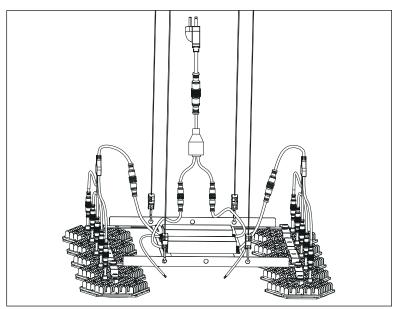
Using M8 Screw and Nut fixed the mounting bracket.





Installation Instructions





Package Contents

Part	Description	Quantity
1	Sundisk Bar	2
2	Mounting Bracket	2
3	€ M8 Screw and Nut	4
4	External Driver	1
5	M4 Screw and Nut	4
6	Hexagon Wrench	1